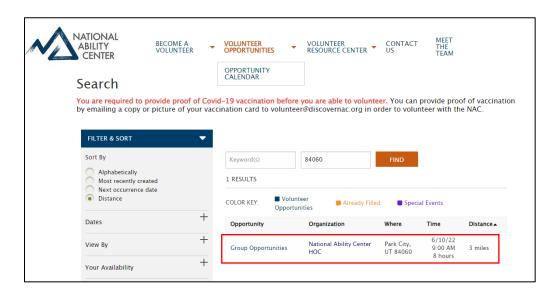


## Group Sign Up-Group Code How-To

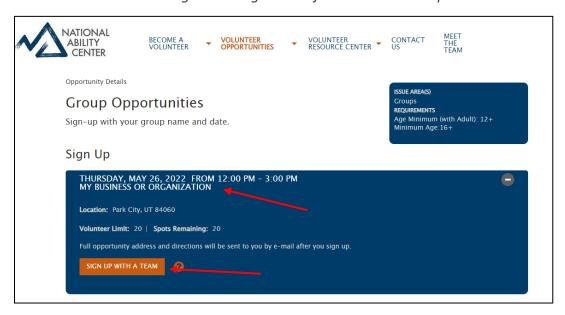
- 1) Go to the NAC volunteer website at https://volunteer.discovernac.org
- 2) **Type the invitation code** provided by your organization into the Invitation Code Box on the home screen and **press search**.



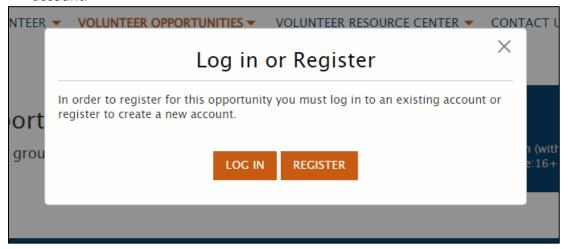
3) Select Group Opportunities



4) **Find your Group Name** and **Date** and select **Sign up with a Team**Note: Use the + sign in the right side of the blue box to expand that date

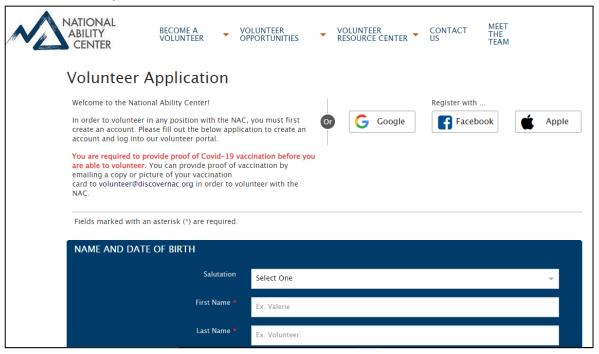


5) **Log In** to your account if you have volunteer before **OR Register** if you do not have an account.

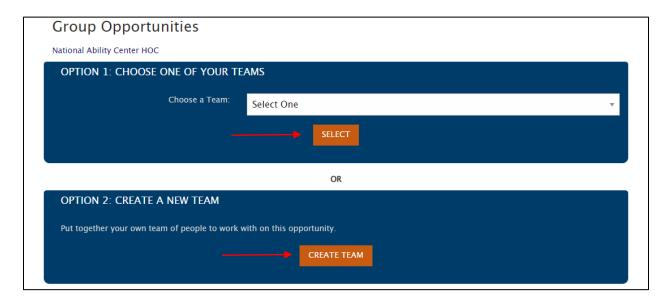


## 6) Complete the registration if necessary

Note: You are only required to fill out the fields marked with a \*, all other fields are optional.

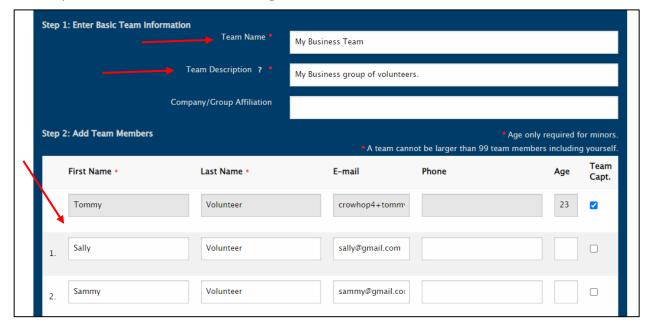


7) Choose a Team if you have already built one OR Create a Team

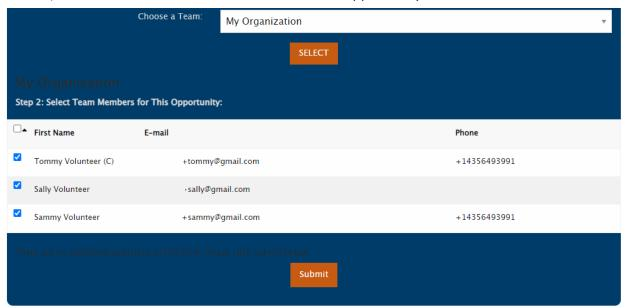


## 8) Create a Team Name, Team Description, and Add Members

Note: You will automatically be made the team captain. You may indicate other team captains who will be able to manage the team.



9) Select Team Members that will attend the opportunity



10) Congrats! The team has been successfully added to your volunteer event.

## Success!

Your team has been signed up and scheduled to attend this opportunity. You will soon receive a confirmation email that will include additional information about your project including project address, driving directions, and contact information for the coordinator of this opportunity.

Please Note: Any volunteer under the age of 18 will need a signed parental consent form to participate.

Opportunity Details: Group Opportunities on Thursday, May 26, 2022 from 12:00 PM - 3:00 PM Add to Calendar

The following team members were signed up: - Tommy Volunteer

- Sally Volunteer
- Sammy Volunteer







For more information on managing your team, please see the How to Manage Volunteer Teams on the Volunteer Resource Center